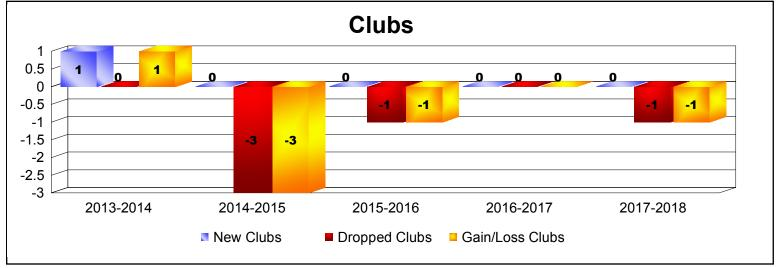
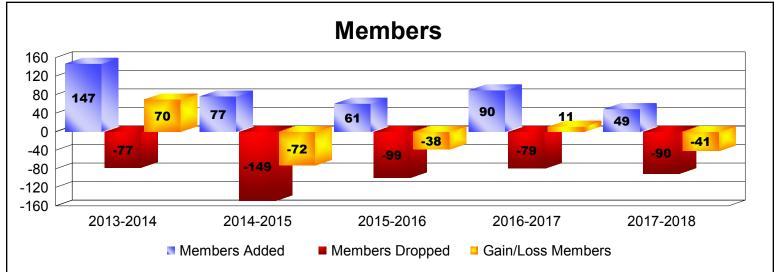
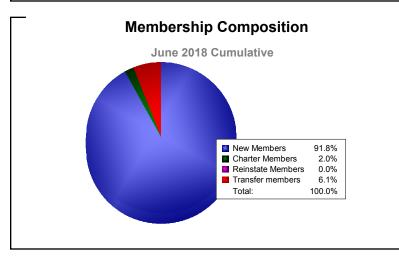
District 40 S

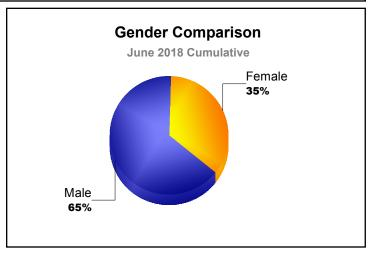
As of June 2018 Cumulative

Year	New Clubs	Dropped Clubs	Gain/ Loss Clubs	New Members	Charter Members	Reinstate Members	Transfer Members	Total Member Added	Total Members Dropped	Gain/ Loss Members
2013-2014	1	0	1	67	65	9	6	147	-77	70
2014-2015	0	-3	-3	67	0	2	8	77	-149	-72
2015-2016	0	-1	-1	54	0	3	4	61	-99	-38
2016-2017	0	0	0	80	0	5	5	90	-79	11
2017-2018	0	-1	-1	45	1	0	3	49	-90	-41
Average	0	-1	-1	63	13	4	5	85	-99	-14









MBR0065 Page 1 of 1 8/27/2018 9:27:30AM